User Manual



Aluminum Garden Parasol-300CM Product Code: AP-300-48-8-CT



If you are satisfied with this product, please let us know. If you have questions, we're always here to help! You know the strenght of social media nowadays and we would appreciate a positive review on the website of your purchase. We appreciate the time you have taken and will actively use it to improve our products and service to you.

Please, visit our website www.sorara.eu for more information about our products and where you can purchase them.

Karali: info@sorara.eu



Web: www.sorara.eu




PART	QTY	РНОТО
A	1PC	
В	1PC	










Step 1. Insert bottom pole (part B) into main body (part A) and twist it clockwise until stucked. Half-open the umbrella.







Step 2. Connect each joint rib to eight long ribs by spring fastener.







Step 3. Open the umbrella with crank and press the button to tilt.